

Cast in Place Condition

### **Design Features**

DATE: 5/2021

- •Rugged design accodating HS-20 loading
- Extrusion cavity mechanically locks all seal profiles for watertight application
- System can be cast into the concrete slab
- Accommodates multi-directional movements
- Custom designs engineered for unique projects

Wabo®StripSeal Type "M"

Seal Dimension Table									
	Tota	al	Joi	nt W	idth "A"		Min. Install		
	Movement		Min.		Max	ζ.	Wie	dth	
<b>Model Number</b>	inches	mm	inches	mm	inches	mm	inches	mm	
SE-300	3.000	76	0	0	3.000	76	1.500	38	
SE-400	4.000	102	0	0	4.000	102	1.500	38	
SE-500	5.000	127	0	0	5.000	127	2.000	51	
EFE-400	4.000	102	0.500	13	4.500	114	2.500	64	
Consult you	Consult your WBA Representative for factory molded horizontal changes,								

severe skews or joint intersections

PROJECT NAME: Watson Bowman Acme DRAWING DESCRIPTION

MODEL: Type "M"

Watson Bowman Acme 95 Pineview Drive Amherst, NY 14228 phone: (716) 691-7566 fax: (716) 691-9239 www.watsonbowmanacme.com

**MBCC** GROUP

Information provided herein, including but not limited to, any drawing, design, photograph, graphic, or statement(s) ("Materials") are proprietary and the property of

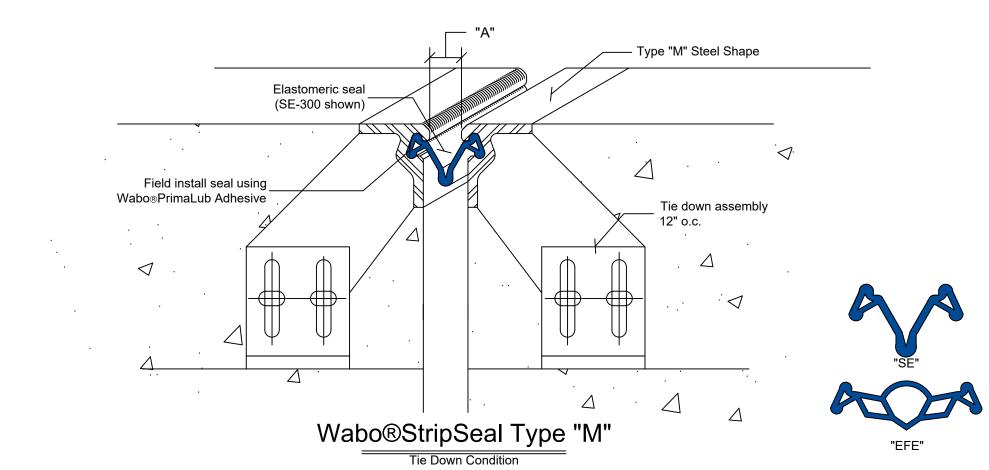
REVISION NO:
_

SHEET NO:

C20519

DRAWING NO:

Watson Bowman Acme Corporation ("Company"). Reproduction, translation, or reduction to any electronic medium or machine readable form, in whole or part, is strictly prohibited, except for the express purpose for which it has been furnished, without prior written consent of Company. All Materials contained herein are provided by Company for information purposes only. Company reserves the right to amend or withdraw any information contained in the Materials without notice. All technical or other advice by Company, whether verbal or written, concerning products, or the use of products in specific situations ("Advice") is given by Company and is used at the Users own risk.



#### **Design Features**

PROJECT NAME:

- Rugged design accordating HS-20 loading
- Extrusion cavity mechanically locks all seal profiles for watertight application
- Accommodates multi-directional movements

Seal Dimension Table								
	Tota	al	Joi	nt W	idth "A"		Min. Install	
	Movement		Min	n. Max.		ζ.	Width	
<b>Model Number</b>	inches	mm	inches	mm	inches	mm	inches	mm
SE-300	3.000	76	0	0	3.000	76	1.500	38
SE-400	4.000	102	0	0	4.000	102	1.500	38
SE-500	5.000	127	0	0	5.000	127	2.000	51
EFE-400	4.000	102	0.500	13	4.500	114	2.500	64
Consult your WBA Representative for factory molded horizontal changes,								
	Sel	vere d	cews or in	int int	ersections	2		

-	
PROJECT LOCATION:	
-	
DRAWING DESCRIPTION:	
Wabo®StripSeal	
DATE: 05/2021	модец: Туре "М"



Watson Bowman Acme 95 Pineview Drive Amherst, NY 14228 phone: (716) 691-7566 fax: (716) 691-9239 www.watsonbowmanacme.com

is used at the Users own risk.

**MBCC** GROUP

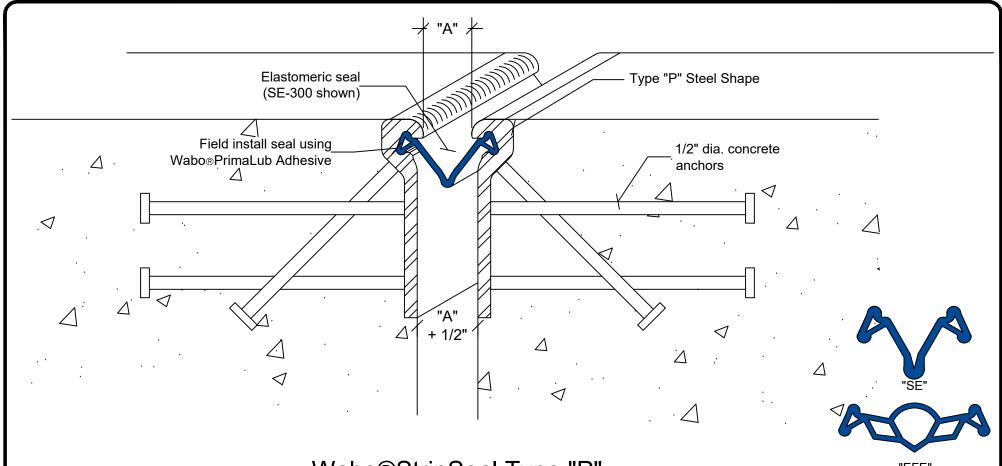
Information provided herein, including but not limited to, any drawing, design, photograph, graphic, or statement(s) ("Materials") are proprietary and the property of Watson Bowman Acme Corporation ("Company"). Reproduction, translation, or reduction to any electronic medium or machine readable form, in whole or part, is strictly prohibited, except for the express purpose for which it has been furnished, without prior written consent of Company. All Materials contained herein are provided by Company for information purposes only. Company reserves the right to amend or withdraw any information contained in the Materials without notice. All technical or other advice by Company, whether verbal or written, concerning products, or the use of products in specific situations ("Advice") is given by Company and

	2	

DRAWING NO:

REVISION NO

C20519



### Wabo®StripSeal Type "P"

Cast In Place Condition

#### **Design Features**

- Rugged design accordating HS-20 loading
- •Extrusion cavity mechanically locks all seal profiles for watertight application
- Accommodates multi-directional movements

Seal Dimension Table								
	Total Joint Wid			idth "A"		Min. Install		
	Moven	lovement Min.		Max.		Width		
<b>Model Number</b>	inches	mm	inches	mm	inches	mm	inches	mm
SE-300	3.000	76	0	0	3.000	76	1.500	38
SE-400	4.000	102	0	0	4.000	102	1.500	38
SE-500	5.000	127	0	0	5.000	127	2.000	51
EFE-400	4.000	102	0.500	13	4.500	114	2.500	64
Consult you	r WBA Re	preser	tative for	factor	y molded	horizo	ntal chang	jes,

PROJECT NAME:		Г
PROJECT NAME:		ı
-		l
PROJECT LOCATION:		i
-		l
		,
DRAWING DESCRIPTION:		l
		l
Wabo®StripSeal		l
_ '		l
		l
DATE: 05/2021	MODEL: Type "P"	l

Watson Bowman Acme

Watson Bowman Acme 95 Pineview Drive Amherst, NY 14228 phone: (716) 691-7566 fax: (716) 691-9239 www.watsonbowmanacme.com

MBCC GROUP

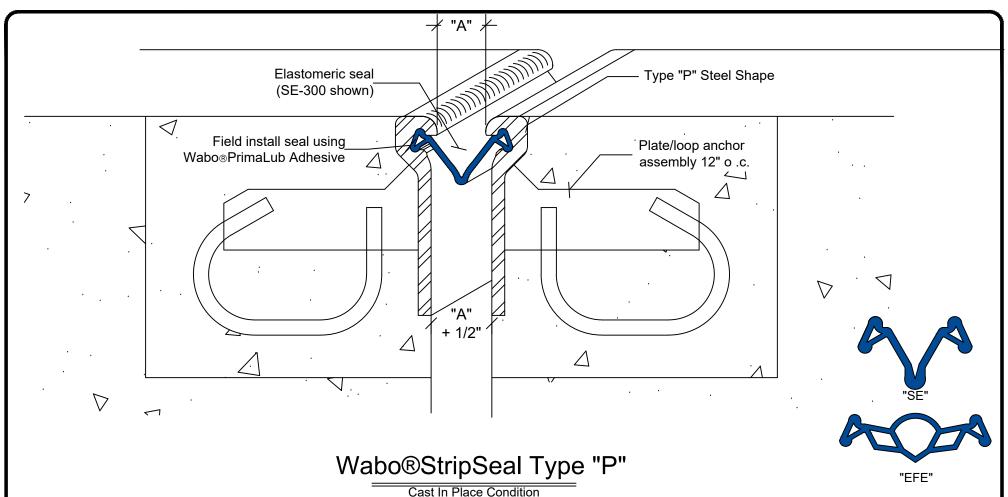
GROUP SHEET NO:

DRAWING NO:

REVISION NO

C20519

Information provided herein, including but not limited to, any drawing, design, photograph, graphic, or statement(s) ("Materials") are proprietary and the property of Watson Bowman Acme Corporation ("Company"). Reproduction, translation, or reduction to any electronic medium or machine readable form, in whole or part, is strictly prohibited, except for the express purpose for which it has been furnished, without prior written consent of Company. All Materials contained herein are provided by Company for information purposes only. Company reserves the right to amend or withdraw any information contained in the Materials without notice. All technical or other advice by Company, whether verbal or written, concerning products, or the use of products in specific situations ("Advice") is given by Company and is used at the Users own risk.



#### **Design Features**

- •Rugged design accodating HS-20 loading
- Extrusion cavity mechanically locks all seal profiles for watertight
- Accommodates multi-directional movements

Seal Dimension Table								
	Tota	al	Jo	int V	/idth "A"		Min. Install	
	Movement Min.		Max.		Width			
<b>Model Number</b>	inches	mm	inches	mm	inches	mm	inches	mm
SE-300	3.000	76	0	0	3.000	76	1.500	38
SE-400	4.000	102	0	0	4.000	102	1.500	38
SE-500	5.000	127	0	0	5.000	127	2.000	51
EFE-400	4.000	102	0.500	13	4.500	114	2.500	64
Consult your					y molded		ntal chang	jes,

PROJECT NAME:		
PROJECT LOCATION:		]   
DRAWING DESCRIPTION:		] 
Wabo®StripSeal		
DATE: 05/2021	MODEL: Type "P"	t
		_



Watson Bowman Acme 95 Pineview Drive Amherst, NY 14228 phone: (716) 691-7566 fax: (716) 691-9239 www.watsonbowmanacme.com

is used at the Users own risk.

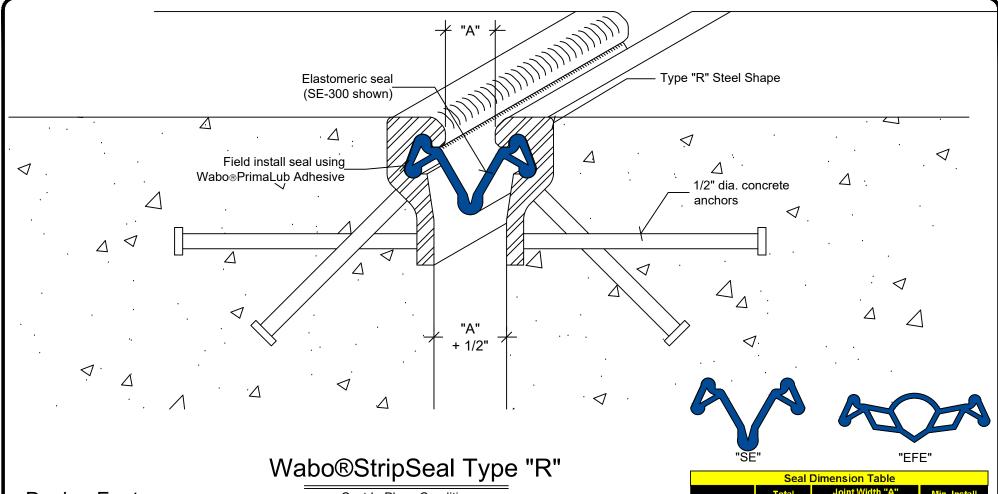
**MBCC** GROUP

Information provided herein, including but not limited to, any drawing, design, photograph, graphic, or statement(s) ("Materials") are proprietary and the property of Watson Bowman Acme Corporation ("Company"). Reproduction, translation, or reduction to any electronic medium or machine readable form, in whole or part, is strictly prohibited, except for the express purpose for which it has been furnished, without prior written consent of Company. All Materials contained herein are provided by Company for information purposes only. Company reserves the right to amend or withdraw any information contained in the Materials without notice. All echnical or other advice by Company, whether verbal or written, concerning products, or the use of products in specific situations ("Advice") is given by Company and

4	
---	--

REVISION NO

DRAWING NO: C20519



### Design Features

Cast In Place Condition

- •Rugged design accodating HS-20 loading
- Extrusion cavity mechanically locks all seal profiles for watertight application
- Accommodates multi-directional movements

Seal Dimension Table								
	Tota	Total Joint Width "A"				Min. Install		
	Moven	nent	Min.		Max.		Width	
Model Number	inches	mm	inches	mm	inches	mm	inches	mm
SE-300	3.000	76	0	0	3.000	76	1.500	38
SE-400	4.000	102	0	0	4.000	102	1.500	38
SE-500	5.000	127	0	0	5.000	127	2.000	51
EFE-400	4.000	102	0.500	13	4.500	114	2.500	64
Consult you					y molded		ntal chang	jes,

PROJECT NAME:		
-		
PROJECT LOCATION:		1
-		
DRAWING DESCRIPTION:		ĺ
Wabo®StripSeal		
DATE: 5/2021	MODEL: Type "R"	
	_	



Watson Bowman Acme 95 Pineview Drive Amherst, NY 14228 phone: (716) 691-7566 fax: (716) 691-9239 www.watsonbowmanacme.com

A brand of MBCC GROUP

Information provided herein, including but not limited to, any drawing, design, photograph, graphic, or statement(s) ("Materials") are proprietary and the property of Watson Bowman Acme Corporation ("Company"). Reproduction, translation, or reduction to any electronic medium or machine readable form, in whole or part, is distributed by the contract of Company All Materials contained by the contained by the contract of Company All Materials contained by the contained by the contract of Company All Materials contained by the contract of Company and Company All Materials contained by the contract of Company and Company all Materials contained by the contract of Company and Company and

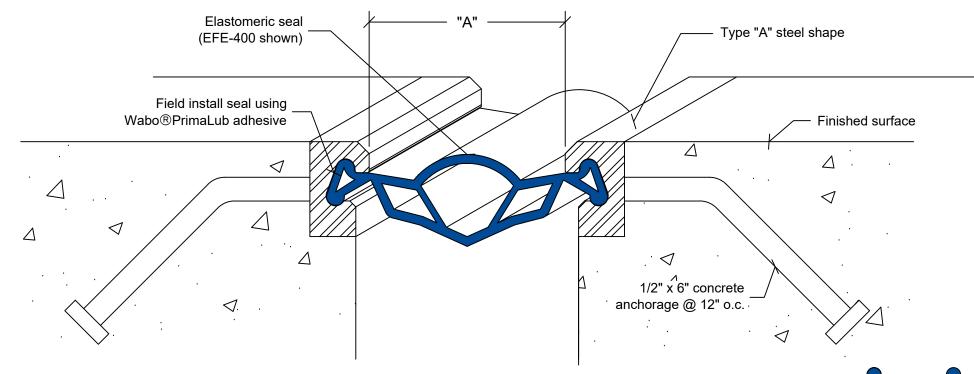
DRAWING NO:

REVISION NO

SHEET NO:

C20519

Watson Bowman Acme Corporation ("Company"). Reproduction, translation, or reduction to any electronic medium or machine readable form, in whole or part, is strictly prohibited, except for the express purpose for which it has been furnished, without prior written consent of Company. All Materials contained herein are provided by Company for information purposes only. Company reserves the right to amend or withdraw any information contained in the Materials without notice. All technical or other advice by Company, whether verbal or written, concerning products, or the use of products in specific situations ("Advice") is given by Company and is used at the Users own risk.



# Wabo®StripSeal Type "A"

#### **Design Features**

- Rugged design accordating HS-20 loading
- Extrusion cavity mechanically locks all seal profiles for watertight application

MODEL: Type "A"

- •System can be cast into the concrete slab
- Accommodates multi-directional movements
- Custom designs engineered for unique projects





3.000

4.000

5.000

4.000

SE-300

SE-400

SE-500

imension Table							
Joint Width "A" Min. Install							
Min.		Max.		Width			
inches	mm	inches	mm	inches	mm		
0	0	3.000	76	1.500	38		
0	0	4.000	102	1.500	38		
	0	5,000	127	2 000	51		

13 **4.500** 

0.500 Consult your WBA Representative for factory molded horizontal changes, severe skews or joint intersections

PROJECT NAME:	
-	
PROJECT LOCATION:	
-	
DRAWING DESCRIPTION:	

Wabo®StripSeal

DATE: 05/2021

<u>Watson</u> Bowman Acme

Watson Bowman Acme 95 Pineview Drive Amherst, NY 14228 phone: (716) 691-7566 fax: (716) 691-9239 www.watsonbowmanacme.com

**MBCC** GROUP

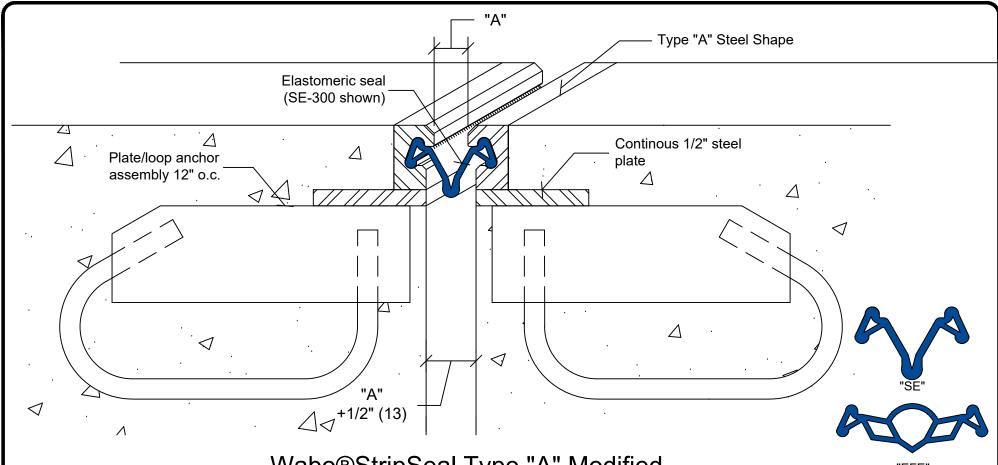
REVISION NO

SHEET NO:

DRAWING NO:

C20519

Information provided herein, including but not limited to, any drawing, design, photograph, graphic, or statement(s) ("Materials") are proprietary and the property of Watson Bowman Acme Corporation ("Company"). Reproduction, translation, or reduction to any electronic medium or machine readable form, in whole or part, is strictly prohibited, except for the express purpose for which it has been furnished, without prior written consent of Company. All Materials contained herein are provided by Company for information purposes only. Company reserves the right to amend or withdraw any information contained in the Materials without notice. All technical or other advice by Company, whether verbal or written, concerning products, or the use of products in specific situations ("Advice") is given by Company and is used at the Users own risk.



## Wabo®StripSeal Type "A" Modified

Cast in Place Condition

#### **Design Features**

- Rugged design accordating HS-20 loading
- Extrusion cavity mechanically locks all seal profiles for watertight application
- System can be cast into the concrete slab
- Accommodates multi-directional movements
- Custom designs engineered for unique projects

Seal Dimension Table								
	Total Movement		Joint Width "A"				Min. Install	
			Min.		Max.		Width	
<b>Model Number</b>	inches	mm	inches	mm	inches	mm	inches	mm
SE-300	3.000	76	0	0	3.000	76	1.500	38
SE-400	4.000	102	0	0	4.000	102	1.500	38
SE-500	5.000	127	0	0	5.000	127	2.000	51
EFE-400	4.000	102	0.500	13	4.500	114	2.500	64
Consult your WBA Representative for factory molded horizontal changes,								

CT NAME: -	Watson
CT LOCATION:	Bowman
-	Acme
NG DESCRIPTION:	7

Watson Bowman Acme 95 Pineview Drive Amherst, NY 14228 phone: (716) 691-7566 fax: (716) 691-9239 www.watsonbowmanacme.com

MBCC GROUP

SHEET NO:

DRAWING NO:

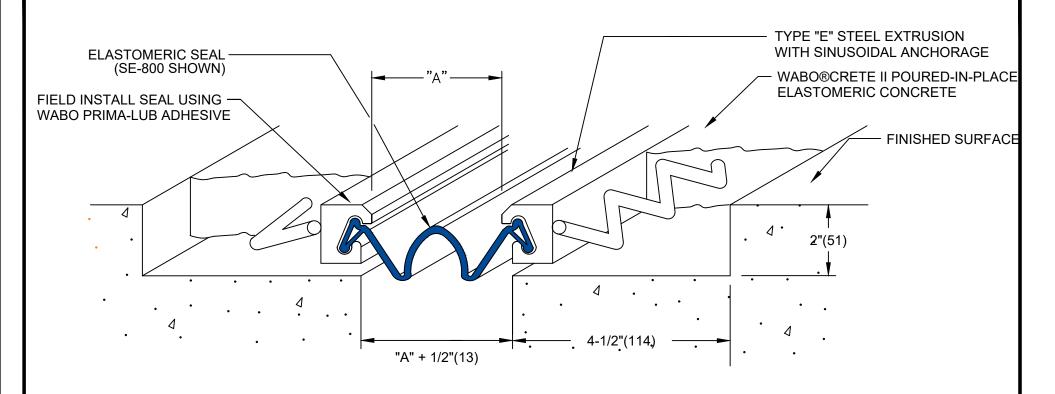
C20519

REVISION NO

Information provided herein, including but not limited to, any drawing, design, photograph, graphic, or statement(s) ("Materials") are proprietary and the property of Watson Bowman Acme Corporation ("Company"). Reproduction, translation, or reduction to any electronic medium or machine readable form, in whole or part, is strictly prohibited, except for the express purpose for which it has been furnished, without prior written consent of Company. All Materials contained herein are provided by Company for information purposes only. Company reserves the right to amend or withdraw any information contained in the Materials without notice. All technical or other advice by Company, whether verbal or written, concerning products, or the use of products in specific situations ("Advice") is given by Company and is used at the Users own risk.

DATE: 05/2021 MODEL: Type "A"

Wabo®StripSeal



#### Wabo®CreteStripSeal (Model:SSS) DETAIL

SLAB TO SLAB CONDITION NOT TO SCALE

#### **Design Features**

- •Rugged design accodating HS-20 loading
- Extrusion cavity mechanically locks all seal profiles for watertight application
- System can be cast into the concrete slab
- Accommodates multi-directional movements
- Custom designs engineered for unique projects

#### () - DENOTES MILLIMETERS

DIMENSION CHART							
PROFILE	MODEL	"A" @ MIN	"A" @ MID	"A" @ MAX	Total Movement		
<b>\</b>	SE-800	1/2"(13)	4-1/2"(114)	8-1/2"(216)	8"(203)		

PROJECT NAME:

PROJECT LOCATION:

DRAWING DESCRIPTION:

Watson
Bowman
Acme

Watson Bowman Acme 95 Pineview Drive Amherst, NY 14228 phone: (716) 691-7566 fax: (716) 691-9239 www.watsonbowmanacme.com

MBCC GROUP

SHEET NO:

DRAWING NO: C20519

REVISION NO

Information provided herein, including but not limited to, any drawing, design, photograph, graphic, or statement(s) ("Materials") are proprietary and the property of Watson Bowman Acme Corporation ("Company"). Reproduction, translation, or reduction to any electronic medium or machine readable form, in whole or part, is strictly prohibited, except for the express purpose for which it has been furnished, without prior written consent of Company. All Materials contained herein are provided by Company for information purposes only. Company reserves the right to amend or withdraw any information contained in the Materials without notice. All technical or other advice by Company, whether verbal or written, concerning products, or the use of products in specific situations ("Advice") is given by Company and is used at the Users own risk.

DATE: 05/2021 MODEL: Type "E"

Wabo®StripSeal